

QAL1 Approved PM-CEM

PROCESS & EMISSIONS MONITORING SYSTEMS



SPECIFIC FEATURES:

- Complies with standards EN 13284-2, EN 14181 and EN 15267-3
- Suitable for bag-filter applications with an Emission Limit Value (ELV) of 7.5 mg/m³ (Incineration) and 15 mg/m³ (Co-incineration)
- Automatic recording of span and zero checks to satisfy QAL3 requirements

COMPLIANCE WITH:

EN 13284-2, EN 14181 and EN 15267-3











Suitability Tested EN 15267 QAL1 Certified Regular Surveillance

ID 0000038497



TECHNOLOGY / APPLICATION

SYSTEM DESCRIPTION

The PCME QAL 991 is an approved particulate CEM (Continuous Emission Monitor) complying with monitoring standards EN14181 and EN13284-2. The instrument holds a QAL1 approval to the latest performance requirements specified in EN15267-3.

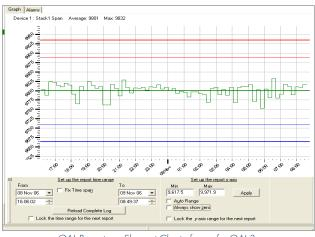
The PCME QAL 991 benefits from using patented *ElectroDynamic*® measurement technology and is particularly suited for monitoring emissions from Waste Incineration Plant where emissions are controlled with dry scrubbing and bag-filter technology.

The instrument may also be used in other industrial processes controlled with high-efficiency bag filtration. The sensor is provided with a passive/active design to eliminate any concerns or effects of condensation in the stack connection stub.



antherm Filtration Ltd. Reproduced with kind p

APPLICATION AND CERTIFICATION CONDITIONS



Upper limit Upper limit warning

Lower limit

- Certification range: 0-7.5 mg/m³ (stated in the QAL1 approval)
- Long-term zero drift: < 0.1mg/m³
- Inspection frequency: every 6 months
- For measurement in non-condensing flue gases.
- Suitable for use in process applications controlled by bag filters. Not suitable after Electrostatic Precipitators (ESPs) or in applications with water droplets.
- No Velocity restrictions in processes of between 8 and 20 m/s.
- For Stack diameters >500 mm.

QAL Reporter – Shewart Chart of span for QAL 3

TYPICAL USE AND APPLICATIONS

The instrument uses ENVEA's unique and patented <code>ElectroDynamic®</code> Probe Electrification technology. The sensor measures the current signature created by particles interacting with the sensing rod which protrudes into the stack.

The sensor extracts a specific frequency band of this signal and electronically filters out the DC current caused by particle collisions. This signal may be correlated to dust concentration by comparison to the results of an isokinetic sample (the Standard Reference Method for particulate) for those types of industrial applications for which the instrument is designed.

Core features of the *ElectroDynamic*® Probe Electrification technology are that the signal generated is:

- Unaffected by contamination on the sensor rod (which may cause signal drift issues for other systems).
- Not affected by velocity variations within typical bag-filter velocity ranges.

Technology Comparisons and Benefits

Compared to DC triboelectric systems and 'induction sensing and protected probe systems', *ElectroDynamic*® systems have the following added benefits:

- Tolerance to contamination on the rod.
- Stable results and calibrations (insulated probes are not necessary in dry applications and, therefore, drift caused by electrostatic charging effects is avoided).
- Reduced sensitivity to the effects of changing velocity.



Compared to other types of AC systems, *ElectroDynamic*® systems have the following added benefit:

 An optimised frequency spectrum to extend the velocity range over which the system has no cross-sensitivity to changing velocity (as per TUV approvals).

Added Value Features

The PCME QAL 991 includes an advanced level of automatic functionality checks to provide high-quality assurance as well as being fully QAL1 compliant:

- A unique, patented probe rod Short-circuit check to enable the instrument to detect (and hence avoid) the sensing rod becoming electrically shorted to the stack which would cause errors.
- Automatic Zero and Span checks as required for QAL3 reporting according to EN 14181.

The system also includes advanced signal processing and diagnostics to permit operators to locate leaking bags in large bag-filter applications:

 Rapid dynamic ranging of 10,000:1 permitting bag-cleaning pulses to be accurately monitored while maintaining high accuracy in background emission measurement. Sufficient dynamic range is provided to follow 'on-line' and 'off-line' bag-cleaning cycles for predictive filter failure and faulty bag location detection.

PRODUCT FEATURES

USER-SELECTABLE ADDED VALUE OPTIONS

The PCME QAL 991 sensor provides a complete solution for measurements according to EN14181 in its specified application range.

The instrument holds a QAL1 certification range of $0-7.5\,\text{mg/m}^3$, meaning that it is suitable for compliance reporting from processes with daily Emission Limit Values (ELVs) as low as $5\,\text{mg/m}^3$ (e.g. Incineration plant).

The measurement and calibration features facilitate a 15-point/5-point calibration (QAL2) and permit the specification of a valid calibration range. The internal Quality Assurance features of the instrument have been designed and approved to meet the QAL3 and AST requirements of EN14181.

 Automatic zero, span and contamination self-checks are used to assess internal uncertainty. The results of these tests are recorded for later statistical analysis. This provides the infrastructure for QAL3 reporting according to EN14181.

- The optional QAL Reporter PC software module provides secure emissions and QAL3 reporting. It enables statistical treatment of the Zero and Span results for users to demonstrate that the instrument is operating according to defined specifications (uncertainty).
- The instrument is supported by an optional ElectroDynamic® Audit unit, which is an approved reference method for conducting linearity tests as part of AST or QAL2 procedures. When using this accessory, the sensor is inserted in the audit chamber. Signal levels are applied to the sensor as references and these are measured to ensure linearity and performance against specifications.

SYSTEM LAYOUT

Two versions of the PCME QAL 991 system are available: the Standard version for single sensors and the PRO version for multi-sensor networked systems powered by the ProController, which provides central communications for analysing emissions data and trends and compliance reporting, as well as data recording for multiple sensors (up to 32 sensor channels) for multi-stack and plant-wide systems and links the sensors into data acquisition systems (DAHS/DCS).

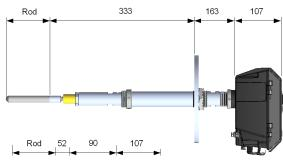
A number of interfaces (including fast Ethernet, RS-232/RS-485 over Modbus and USB 2.0) are available for simultaneous communications to data reporting systems and for temporary service connections. The PC-ME DUST TOOLS software suite provides further functionality.

Ex versions of the instrument are rated for ATEX Gas zone 2 and Dust zone 22, as well as for IECEx Gas zone 2 and Dust zones 20/21 and 22.

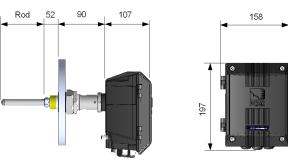


Typical multi-sensor system

SENSOR SPECIFICATIONS

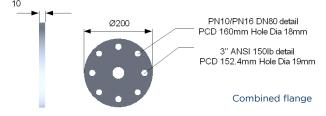


Standard passive/active Sensor 0-250°C



Non-Passive Sensor 0-250°C

*Local 4-20mA and Relay outputs are available for all sensor types (excl. Ex variants). Refer to the PCME QAL 991 Order Codes Guide (available on request).



PCME QAL 991 - Sensor Specification and Options*		
Ambient Temperature	-20°C to 50°C	
Enclosure Protection Rating	IP65	
Enclosure Material	Die-cast aluminium (polyester powder coated)	
Sensor Rod	316 Stainless steel, PEEK/Sialon (insulator)	
Stack Connection	DN80 PN10/PN16 // 3" 150 lb ANSI flange 1½ in. BSP (option)	
Power Supply Voltage	18-24V DC (from the control unit)	
Cable Entries	3x M20 cable glands	
Air Purge Requirements (option)	Air purge fitting and external supply of 5–10 L/min of dry, clean (oil-free) instrument air.	
Hazardous Zone Classification	ATEX Gas zone 2 (500°C), Dust zone 22 (250°C) ATEX Gas/Dust zones 2 and 22 (up to 500°C) IECEx Dust zone 2 or 20/21/22 (up to 400°C)	

SPECIFICATIONS

PCME QAL 991

TECHNICAL SPECIFICATIONS - CONTROL UNITS AND NET MODULES

NETWORK CONTROLLERS		STANDARD CONTROLLER	Рго Сонтгоше г
	Number of sensors/channels	1	1-32
	Display	Two-tone grey, backlit graphical LCD	High-contrast, anti-glare 7" (viewable) TFT LCD
	Multiple Data Viewing	PC or RS-485	PC/RS-485/Ethernet simultaneously
Overview	Dimensions	W220 x H124 x D80 mm	W390 x H221 x D118 mm
	Power supply voltage	100-240V AC (50/60 Hz)	85-265V AC (50/60 Hz)
	Protection Rating	IP65	IP66
	Ambient Temperature Range	-20°C to 50°C	-20°C to 50°C
	Navigation keys	Up/Down/Left/Right/Enter	UP/Down/Left/Right/Enter plus 5 function keys: 3x short-cut keys and 2 user-programmable keys
	Icon-driven, multilingual menus	n/a	✓
Features and	Secure password protection	✓	✓
Functions	Sensor system setup and configuration options	✓	✓
	Configurable emission alarm levels	✓	✓
	Sensor calibration screens	✓	✓
	Seamless integration with existing control units and sensors	n/a	✓
	Long-term Log	12 months @ 15 minutes	48 months @ 15 minutes
Data Logging*	Short-term Log	7 days @1 minute	28 days @ 1 minute
Data Logging	Pulse Log	8 hours @ 1 seconds	32 hours @ 1 second
	Alarm Log	500 entries	500 entries
	Ethernet (RJ45)	n/a	✓ Connection type: 100Base-T/Tx 100 Mb/s
System Outputs	USB 2.0	n/a	✓ Suitable for connecting to a local PC or laptop
	Relays	2 off (programmable)	4 off (programmable)
	4-20 mA	1 off (programmable)	4 off (programmable)
	RS-485	1	1
System Inputs	Digital User selectable for: PLANT OFF indication, Bag-filter cleaning sequences, multiple calibrations	1	4
	4-20 mA	0	2

^{*}Data logging capacity for one sensor. Data stored varies per sensor type. Please consult ENVEA for specific data.

	Network Accessories	STANDARD CONTROLLER	Pro Controlle R
Network Modules (can be connected to Controller Network systems to provide addi-	Analogue Output Module (AOM) provides 8 additional 4-20 mA outputs definable to sensors/channels	1	1-8
	Auxiliary Input Module (AIM) provides 4 additional digital inputs, plus 4 additional relay outputs	1	1-8
tional Inputs and Outputs)	Relay Output Module (ROM) provides 8 additional relay outputs	1	1-8
	SPUR provides sensor network connection and local isolation during maintenance	1	1-32
	Power Supply Repeater (PSR) provides voltage and signal boost for extended cable runs and large sensor networks	1	1-8



GAS ZONE

Certificate number:	IECEx SIR 10.0144X	Sira 10ATEX4294X		
	Outside stack (enclosure)			
Certification code:	Ex nA IIC T4 Gc IP66	Ex nA IIC T4 Gc IP66		
	Ta = -20°C to $+55$ °C	Ta = -20°C to $+55$ °C		
	Inside stack (probe) ^c			
	Ex nA IIC Gc IP66	Ex nA IIC Gc IP66		
	Ta = -20°C to $+250$ °C	Ta = -20°C to +250°C		
	Ta = -20°C to $+400$ °C	Ta = -20°C to $+400$ °C		
	Ta = -20°C to $+800$ °C	Ta = -20°C to +800°C		
		II 3		
DUST ZONE	ZO	ZONE 22		
Certificate number:	IECEx SIR 09.0126X	Sira 10ATEX4144X		
Certification code:	Outside stack (enclosure)	Outside stack (enclosure)		
	Ex tc IIIC T80°C Dc IP66	Ex tc IIIC T80°C Dc IP66		
	Ta = -20°C to $+55$ °C	Ta = -20°C to $+55$ °C		
	Inside stack (sensor probe) ^D			
	Ex tc IIIC Dc IP66	Ex tc IIIC Dc IP66		
	Ta = -20°C to $+250$ °C	Ta = -20°C to +250°C		
	Ta = -20°C to $+400$ °C	Ta = -20°C to +400°C		
		II 3		
		ATEX		
GAS/DUST ZONE		ZONE 2/22		
Certificate number:	PCME 15ATEX0006X ^E			
	Outside steels (smalessums)	Outside steels (and source)		

IECEx

ZONE 2

	ATEX
GAS/DUST ZONE	ZONE 2/22
Certificate number:	PCME 15ATEX0006X ^E
	Outside stack (enclosure)
	Ex nA IIC T4 Gc Ex tc IIIC T80°C Dc Ta = -20°C to +55°C
Certification code:	Inside stack (probe) ^F
	Ex nA IIC 800°C Gc Ex tc IIIC T800°C Dc Ta = -20°C to +500°C
	24V DC/312 mA, 7.5W

- The probe does not generate heat, so the surface temperature is dependent upon the stack temperature. Maximal 250°C, 400°C, or 500°C (482°F, 752°F, or 932°F), depending on the build.
- $^{f D}$ The probe does not generate heat, so the surface temperature is dependent upon the stack temperature. Maximal 250°C or 400°C (482°F or 752°F) depending on the build.
- **E** Refer to the certificate for details on the CENELEC code markings for explosive gas/dust atmospheres
- The probe does not generate heat, so the surface temperature is dependent upon the stack temperature, maximal 500°C (932°F).

ABOUT ENVEA

As a progressive environmental Company, ENVEA specialises in particulate measurement for industrial processes. With a worldwide reputation for reliability, innovation and technological excellence, the Company produces under the trademark envea™ equipment for concentration and mass monitoring for regulatory, environmental and process control requirements. A dedicated team of qualified application and sales engineers is always on hand and should be consulted in the selection and usage of the most suitable equipment for any particulate application.







www.envea.global